## **345 GC** HYDRAULIC EXCAVATOR

Engine Power Operating Weight 258 kW (346 hp) 42 200 kg (93,000 lb)

Cat\* C9.3B engine meets Brazil MAR-1 and China Nonroad Stage III emission standards, equivalent to U.S. EPA Tier 3 and EU Stage IIIA.



#### **NEXT GENERATION EXCAVATORS**

Cat® Next Generation Excavators offer you more choices than ever for your business.

- + MORE MODEL OPTIONS
- + MORE STANDARD TECHNOLOGIES
- + MORE PRICE POINTS

Ready to help you make your business stronger, Cat Next Generation Excavators give you new ways to get the most work done at the lowest cost – so you put more money in your pocket.



# THE CAT<sup>®</sup> 345GC Reliable. comfortable. productive.

The **CAT 345 GC** offers you the ideal balance of dependable performance, operator productivity features, and reduced costs. The Cat 345 GC is a smart choice for operations where high reliability and low-cost-per-hour performance are priorities.



#### INCREASE FUEL EFFICIENCY UP TO 25%<sup>1</sup>

A precise combination of lower engine speed and large hydraulic pump delivers more work per unit of fuel.

<sup>1</sup> Compared to 349D2 Tier 3 global fuel burn averages.




#### WORK SMART. SAVE MONEY.

The Cat 345 GC is equipped with two power modes to help manage fuel consumption for your specific applications: Power Mode and the new Smart Mode.

Power Mode delivers maximum productivity in high-demand applications like truck loading and trenching.

Smart Mode automatically matches engine speed and hydraulic power to demand for the highest fuel efficiency in any application.

Use Operator ID and the excavator will remember your mode preference.



With extended maintenance intervals, you get more done at a lower cost compared to the 349D2 Tier 3 excavator. Consolidated filter locations make service faster. Hydraulic, air, and fuel filters have increased capacity and longer life.

#### **KEY MAINTENANCE COST REDUCTIONS INCLUDE:**

- + Consolidated filter locations to reduce service time.
- + Oil and fuel filters with extended maintenance intervals.
- + New hydraulic filter with higher dirt holding capacity.
- + New Cat air filter with double the dust holding capacity of the previous filter.

INTERVAL IMPROVEMENTS	D2 SERIES	345 GC NEXT GENERATION
	Interval – hours	Interval – hours
Replace Fuel Filters	500	1,000
Replace Hydraulic System Return Filter	2,000	3,000
Replace Hydraulic System Pilot Filter	1,000	No pilot filter needed
Replace Hydraulic System Case Drain Filter	1,000	Clean mesh + magnet as needed
Replace Fuel Tank Cap Filter	1,000	2,000
Lube Swing Bearing	250	500

## **CAT LINK TECHNOLOGY** TAKES THE GUESSWORK OUT OF MANAGING YOUR EQUIPMENT

**CAT LINK** telematics technology helps take the complexity out of managing your jobsites – by gathering data generated by your equipment, materials, and people – and serving it up to you in customizable formats.



#### PRODUCT LINK™

Product Link<sup>™</sup> collects data automatically and accurately from your assets – any type and any brand. Information such as location, hours, fuel usage, productivity, idle time, maintenance alerts, diagnostic codes, and machine health can be viewed online through web and mobile applications.



#### 

Access information anytime, anywhere with VisionLink® – and use it to make informed decisions that boost productivity, lower costs, simplify maintenance, and improve safety and security on your jobsite. With different subscription level options, your Cat dealer can help you configure exactly what you need to connect your fleet and manage your business, without paying for extras you don't want. Subscriptions are available with cellular or satellite reporting (or both).

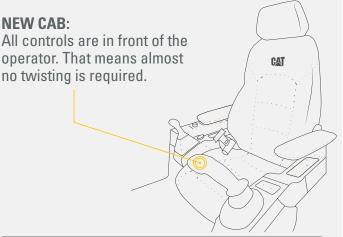
## CAB TAKES THE HARD OUT OF WORK

Sites where excavators typically work are rugged and challenging. That's why it's important that the 345 GC cab protects the operator as much as possible from fatigue, stresses, sounds, and temperatures of the job.



## WE'VE GOT YOUR BACK.

**BACK PAIN IS ONE OF THE MOST** COMMON REASONS PEOPLE MISS WORK.\*



**OLD CAB:** 2,000+ twists a year to reach controls in back of cab that can strain your back.

ASSUME 1 TWIST PER HOUR 1 TWIST × 8-HOUR WORKDAY = 8 TWISTS PER DAY 8 TWISTS × 5 WORKDAYS PER WEEK = 40 TWISTS PER WEEK 40 TWISTS × 52 WEEKS PER YEAR = 2,080 TWISTS PER YEAR

\*SOURCE: HTTPS://WWW.NINDS.NIH.GOV/DISORDERS/PATIENT-CAREGIVER-EDUCATION/FACT-SHEETS/LOW-BACK-PAIN-FACT-SHEET

## ISO-CERTIFIED Rops CAB

The ISO-certified ROPS cab is sound suppressed and sealed. The windows and lower front profile of the machine give outstanding visibility to the work area without the strain of constantly leaning forward.

## ALL-AROUND VISIBILITY

Large windows at the front, sides, and rear give excellent visibility in all directions from the operator seat. The ROPS structure uses narrow front cab pillars to allow a wider field of view to the front. Plus, with the standard rearview camera, operators will always be aware of what's surrounding the excavator.

### EASY ACCESS, CONNECTIVITY, AND STORAGE

Convenience features include Bluetooth® integrated radio, USB ports for charging and phone connectivity, 12V DC outlets and AUX port, ample front and back storage, and cup and bottle holders.

#### **TOUCHSCREEN MONITOR**

Most machine settings can be controlled through the high-resolution touchscreen monitor. It offers 42 languages and is easy to reach from the seat – no twisting or turning to reach switches. A handy jog dial control and shortcut keys are also ergonomically positioned on the right console.

## SEAT AND CONSOLE

CAT

Efficiency of movement is critical to keeping operators productive and alert all shift long. The 345 GC seat is wide and adjustable so operators of any size can work comfortably.


## CUSTOMIZABLE JOYSTICKS

Joystick function can be customized through the monitor. Joystick pattern as well as response can be set to match operator preference. All preferences are saved with Operator ID and restored at log in.

## KEYLESS PUSH START

The 345 GC uses a keyless push-button engine start. This adds security for the machine by using Operator ID codes to limit and track machine access. Codes can be entered manually, via an optional Bluetooth key fob, or smartphone app.







## **SAFETY FEATURES** LOOK OUT FOR YOUR PEOPLE AND YOUR EQUIPMENT

Routine maintenance checks can be performed faster, easier, and safer with ground-level access to the air precleaner, the fuel water separator, fuel tank water and sediment drains, and cooling system coolant level check. Getting up to the engine compartment is aided with handrails and anti-skid surfaces.

#### **KEEP YOUR EXCAVATOR SECURE**


Use your PIN code on the monitor, the optional Bluetooth key fob, or your smartphone to enable the push-button starting feature.

#### 1,148 WAYS TO STAY SAFE.



## INCREASE YOUR PRODUCTIVITY AND PROFIT WITH CAT ATTACHMENTS

You can easily expand the performance of your machine by utilizing any of the variety of Cat attachments. Each Cat attachment is designed to fit the weight and horsepower of Cat excavators for improved performance, safety, and stability.



#### PREVENT HAMMER WEAR AND TEAR

Auto hammer stop shuts the hammer off after 30 seconds of continuous firing to prevent the tool and excavator from overworking.

## ATTACHMENT TRACKING MADE EASY

The Cat Locator is a Bluetooth device that makes finding your attachments and other gear quick and easy. The Cat App on your phone will locate the device automatically.



### **TECHNICAL SPECIFICATIONS**

See *cat.com* for complete specifications.

ENGINE				
Engine Model	C9.3B			
Engine Power – ISO 9249	258 kW 346 hp			
Engine Power – ISO 14396	259 kW 347 hp			
Engine RPM				
Operation	1,750 rpm			
Travel	1,900 rpm			
Bore	115 mm 5 in			
Stroke	149 mm 6 in			
Displacement	9.3 L 568 in <sup>3</sup>			
HYDRAULIC SYSTEM	Л			
Main System – Maximum Flow – Implement	630 L/min 166 gal/min (315 L/min (83 gal/min × 2 pumps) × 2 pumps)			
Maximum Pressure – Equipment – Implement	35 000 kPa 5,076 psi			
Maximum Pressure – Travel	35 000 kPa 5,076 psi			
Maximum Pressure – Swing	28 000 kPa 4,061 psi			
SWING MECHANISM	N			
Swing Speed	8.27 rpm			
Maximum Swing Torque	155 kN·m 114,543 lbf-ft			
WEIGHTS				
Operating Weight	42 200 kg 93,000 lb			
Reach boom, R2.9TB (9'6") stick, HD 2.41 m³ (3.15 yd³) bucket, 600 mm (24") double grouser shoes, 9 mt (19,842 lb) counterweight.				
SERVICE REFILL CAPACI	TIES			
Fuel Tank Capacity	600 L 158.5 gal			
Cooling System	40 L 10.5 gal			
Engine Oil (with filter)	32 L 8.5 gal			
Swing Drive	18 L 4.8 gal			
Final Drive (each)	8 L 2.1 gal			
Hydraulic System (including tank)	423 L 111.7 gal			

186 L 49.1 gal

DIMENSIONS			
Boom	Reach 6.9 m (22'8")		
Stick	Reach R2.9TB (9'6")		
Bucket	HD 2.41 m³ (3.15 yd³)		
Shipping Height (top of cab)	3230 mm	10'7"	
Handrail Height	3370 mm	11'0"	
Shipping Length	11 620 mm	38'1"	
Tail Swing Radius	3530 mm	11'6"	
Counterweight Clearance	1300 mm	4'3"	
Ground Clearance	520 mm	1'8"	
Track Length	5030 mm	16'6"	
Length to Center of Rollers	4040 mm	13'3"	
Track Gauge	2740 mm	8'11"	
Transport Width – 600 mm (24") Shoes	3340 mm	10'11"	

WORKING RANGES AND FORCES

Boom Reach 6.9 m (22'8")			
Stick	Reach R2.9TB (9'6")		
Bucket	HD 2.41 m <sup>3</sup> (3.15 yd <sup>3</sup> )		
Maximum Digging Depth	7200 mm 23'7"		
Maximum Reach at Ground Line	11 290 mm 37'0"		
Maximum Cutting Height	10 540 mm 34'6"		
Maximum Loading Height	7210 mm 23'7"		
Minimum Loading Height	3130 mm 10'3"		
Maximum Depth Cut for 2240 mm (8'0") Level Bottom	7040 mm 23'1"		
Maximum Vertical Wall Digging Depth	5390 mm 17'8"		
Bucket Digging Force (ISO)	235 kN 52,860 lbf		
Stick Digging Force (ISO)	198 kN 44,550 lbf		

Hydraulic Tank (including suction pipe)

## **STANDARD & OPTIONAL EQUIPMENT**

Standard and optional equipment may vary. Consult your Cat dealer for details.

САВ	STANDARD	OPTIONAL	BOOMS AND STICKS	STANDARD	OPTIONAI
ROPS, standard sound suppression	•		6.55 m (21'6") Mass boom		•
High-resolution 203 mm (8 in)			6.9 m (22'8") Reach boom		•
LCD touchscreen monitor	•		2.55 m (8'4") Mass stick		•
Mechanically adjustable seat	٠		2.9 m (9'6") Reach stick		•
ENGINE	STANDARD	OPTIONAL	2.9 m (9'6") HD Reach stick		•
Cold start block heaters		•	3.0 m (9'10") Mass stick		•
Two selectable modes: Power, Smart	•		3.35 m (11'0") Reach stick		•
Automatic engine speed control	•		3.35 m (11') HD Reach stick		•
Up to 3300 m (10,830 ft) altitude capability	•		ELECTRICAL SYSTEM	STANDARD	OPTIONAL
52° C (126° F) high-ambient cooling capacity	•		Maintenance-free 1,000 CCA batteries (×2)		OFTIONAL
–18° C (0° F) cold start capability	٠		Centralized electrical disconnect switch	•	
–32° C (–25° F) cold start capability		•	LED chassis light, RH and LH boom lights,	•	
Double element air filter with integrated precleaner	•		cab lights	•	
Biodiesel capability up to B20	•		CAT TECHNOLOGY	STANDARD	OPTIONAL
		OPTIONAL	Cat Product Link	•	
HYDRAULIC SYSTEM	STANDARD	OPTIONAL	Auto Hammer Stop	•	
Boom and stick regeneration circuit	•		SERVICE AND MAINTENANCE	STANDARD	OPTIONAL
Electronic main control valve	•		Grouped location of engine oil and fuel filters	•	
Automatic hydraulic oil warm up	•		Scheduled Oil Sampling (S·O·S <sup>SM</sup> )		
Reverse swing damping valve	•		sampling ports	٠	
Automatic swing parking brake	•		Electric refueling pump with automatic shutoff		٠
High performance hydraulic return filter	•		SAFETY AND SECURITY	STANDARD	OPTIONAL
Two speed travel	•			STANDAND	OFTIONAL
Bio hydraulic oil capability	•		Caterpillar One Key security system	•	
Fine swing		•	Lockable external tool/storage box	•	
Combined two-way auxiliary circuit		•	Lockable door, fuel, and hydraulic tank locks	•	
Combined two-way auxiliary circuit with hammer return filter		•	Lockable fuel drain compartment	•	
			Service platform with anti-skid plate and recessed bolts	٠	
UNDERCARRIAGE AND STRUCTURES	STANDARD	OPTIONAL	RH handrail and hand hold		
Long undercarriage	•		(ISO 2867:2011 Compliant)	٠	
Towing eye on base frame	٠		Signaling/warning horn	٠	
9 mt (19,842 lb) counterweight	•		Standard visibility mirror package	٠	
600 mm (24") double grouser, triple grouser, HD triple grouser track shoes		•	Ground-level secondary engine shutoff switch	٠	
700 mm (28") triple grouser track shoes			Rearview camera and right-hand-side mirror	•	

Not all features are available in all regions. Please check with your local Cat dealer for specific offering availability in your area.

For additional information, refer to the Technical Specifications brochures for the 345 GC available at www.cat.com or your Cat dealer.



AEXQ2465-01 Replaces AEXQ2465 Build Number: 07A

For more complete information on Cat products, dealer services and industry solutions, visit us on the web at www.cat.com

© 2019 Caterpillar. All Rights Reserved.

VisionLink is a trademark of Trimble Navigation Limited, registered in the United States and in other countries.

Materials and specifications are subject to change without notice. Featured machines in photos may include additional equipment. See your Cat dealer for available options.

CAT, CATERPILLAR, LET'S DO THE WORK, their respective logos, "Caterpillar Yellow," the "Power Edge" and Cat "Modern Hex" trade dress as well as corporate and product identity used herein, are trademarks of Caterpillar and may not be used without permission. www.cat.com www.caterpillar.com

